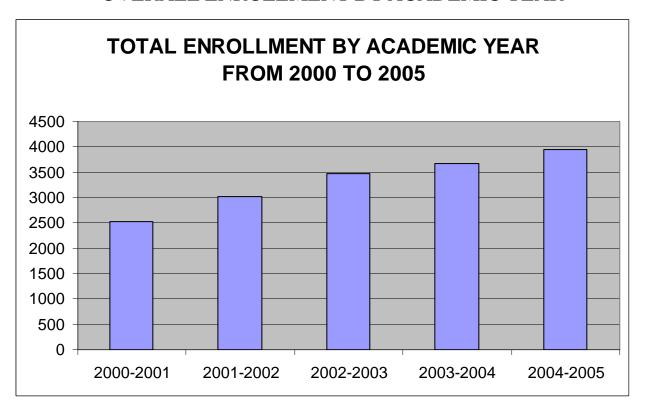
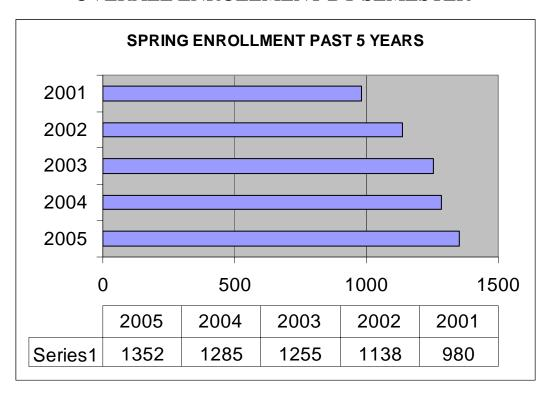


OVERALL ENROLLMENT BY ACADEMIC YEAR

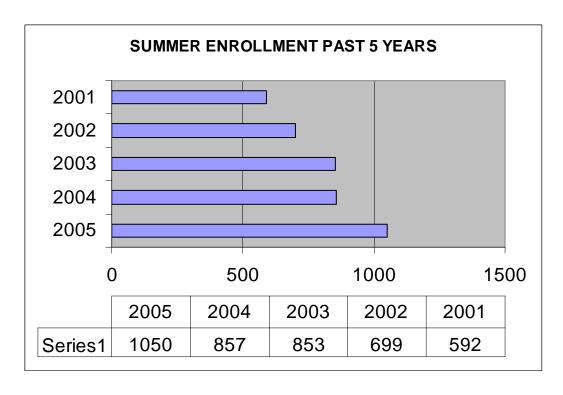


Academic Year	Fall	Spring	Summer	Total
2000-2001	956	980	592	2528
2001-2002	1178	1138	699	3015
2002-2003	1367	1255	853	3475
2003-2004	1537	1285	857	3679
2004-2005	1550	1352	1050	3952
TOTAL	6588	6010	4051	16649

OVERALL ENROLLMENT BY SEMESTER



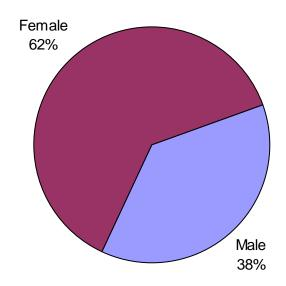
Highest increase in Spring Enrollment was from 2001 to 2002 and the lowest increase was from 2003 to 2004.



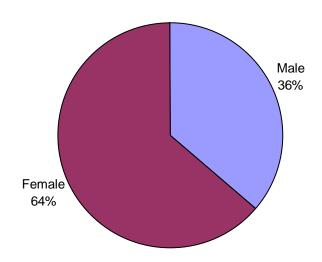
From 2001, there has been a steady increase in enrollment of 10% except from 2003 to 2004 which yielded a .2% increase.

GENDER ENROLLMENT

2005 SPRING SEMESTER ENROLLMENT BY GENDER

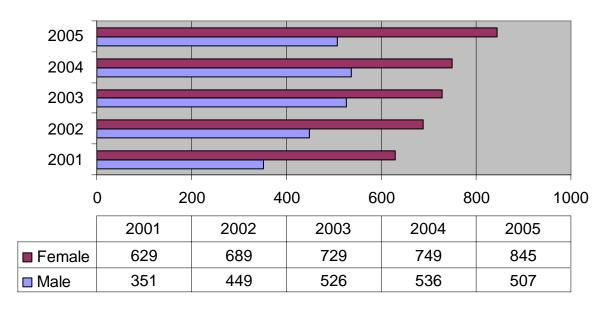


2005 SUMMER ENROLLMENT BY GENDER



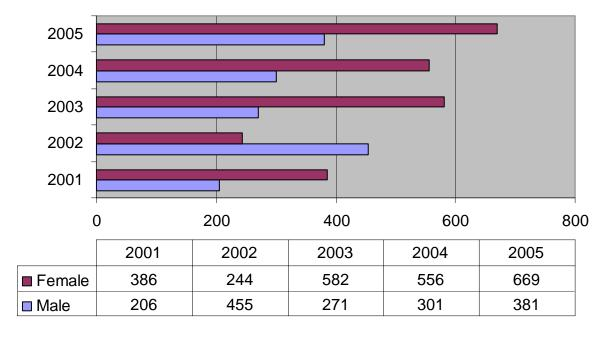
HISTORICAL GENDER ENROLLMENT

COMPARISON OF GENDER ENROLLMENT FOR PAST FIVE SPRING SEMESTERS



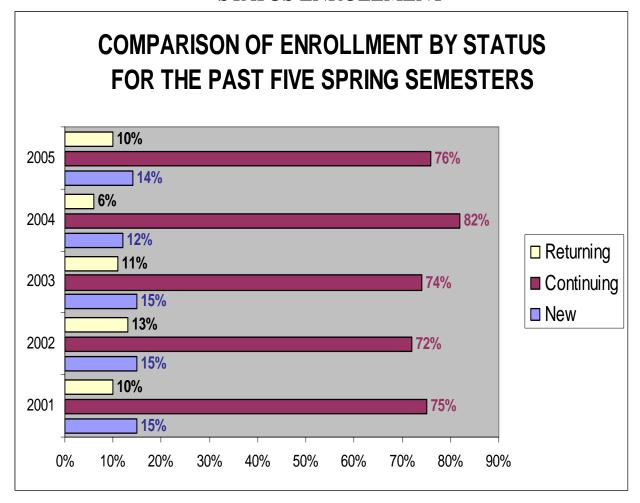
There is an average of 21 % more Females than Males enrolled during Spring Semesters.

COMPARISON OF GENDER ENROLLMENT FOR PAST FIVE SUMMER SEMESTERS

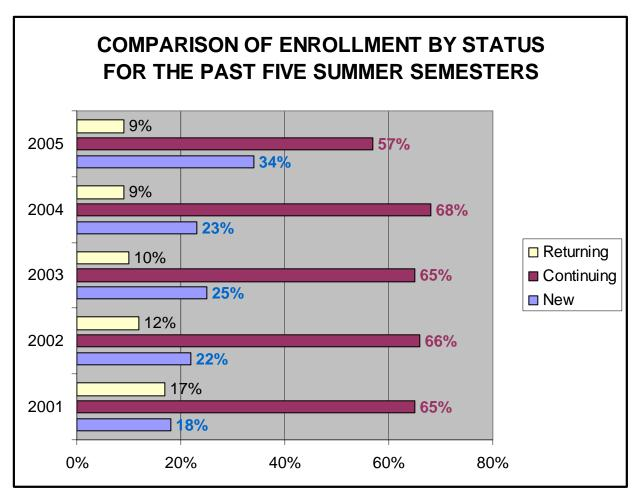


There is an average of 20% more Females than Males enrolled in the Summer Semesters for the past 5 years. However in Summer of 2002, there was 30% more Males than Females.

STATUS ENROLLMENT

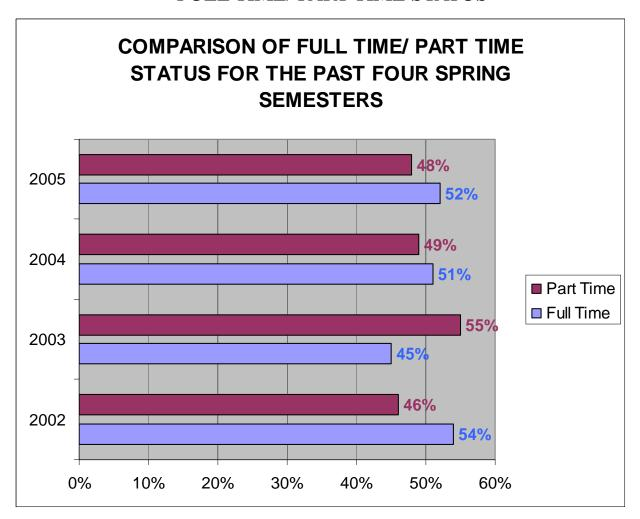


SPRING	New	Continuing	Returning	Total
2001	149	736	95	980
2002	167	819	152	1138
2003	188	930	137	1255
2004	154	1049	82	1285
2005	185	1032	135	1352
Total	843	4566	601	6010

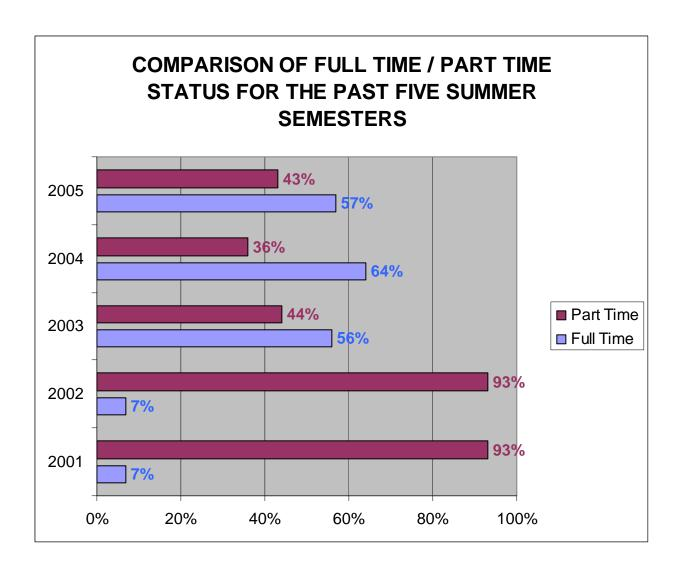


SUMMER	New	Continuing	Returning	Total
0004	405	000	404	500
2001	105	383	104	592
2002	157	460	82	699
2003	212	556	85	853
2004	201	580	76	857
2005	356	596	98	1050
Total	1031	2575	445	4051

FULL TIME/ PART TIME STATUS

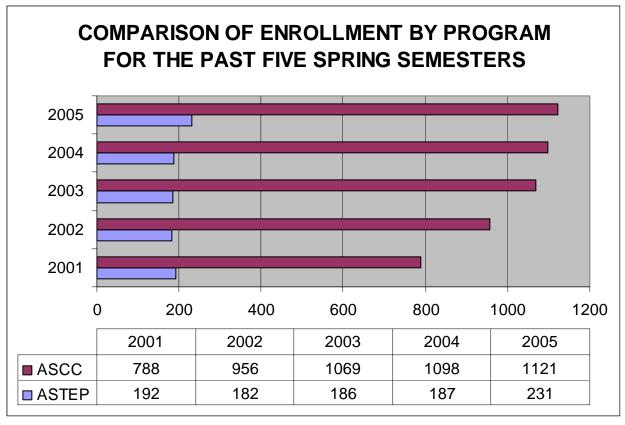


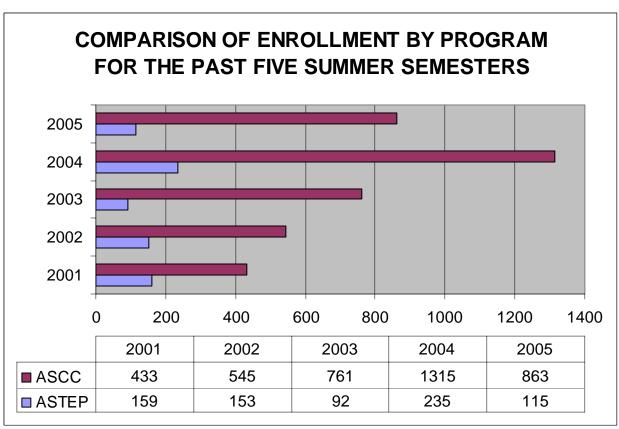
SPRING	Full Time	Part Time	Total
2002	617	521	1138
2003	560	695	1255
2004	648	637	1285
2005	771	830	1601
Total	2596	2683	5279



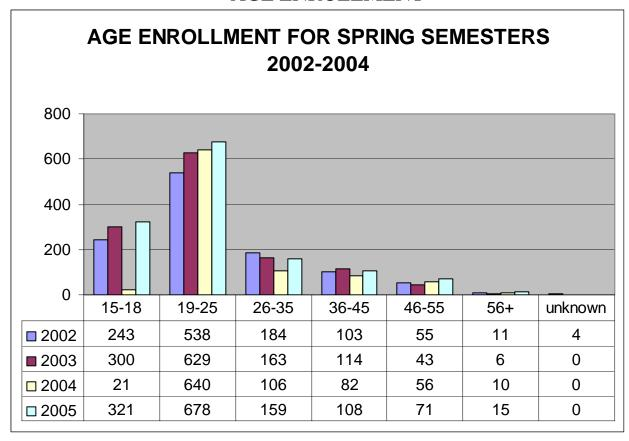
SUMMER	Full Time	Part Time	Total
2001	44	548	592
2002	52	647	699
2003	480	373	853
2004	550	307	857
2005	598	452	1050
Total	1724	2327	4051

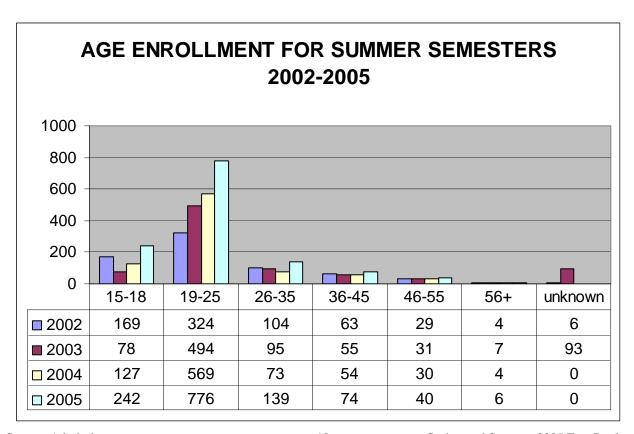
PROGRAM ENROLLMENT



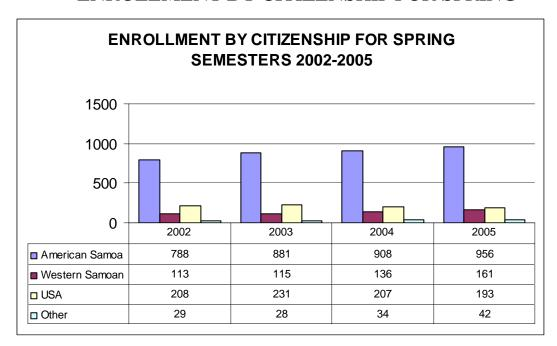


AGE ENROLLMENT



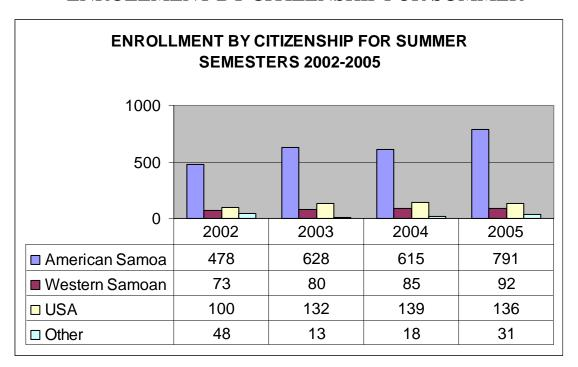


ENROLLMENT BY CITIZENSHIP FOR SPRING



CITIZENSHIP	2002	2003	2004	2005
American Samoa	788	881	908	956
Western Samoan	113	115	136	161
USA	208	231	207	193
Tonga	0	4	4	5
Korea	0	2	2	3
Philipines	8	9	8	7
United Kingdom	0	1	1	0
Canada	0	0	0	0
Tuvalu	1	2	0	1
China	2	1	5	7
New Zealand	4	3	4	4
Germany	1	0	3	1
Argentina	1	0	2	1
Fiji	5	1	2	3
Japan	1	0	0	0
Niue	1	0	0	0
Australia	1	0	0	0
Mexico	1	1	1	1
New Caledonia	1	2	1	1
Sweden	1	0	0	0
Kiribati	0	2	1	3
Saudi Arabia	0	0	0	0
Taiwan	0	0	0	0
Panama	0	0	0	0
France	0	0	0	1
India	0	0	0	3
Puerto Rico	0	0	0	1
Unknown	1	0	0	0
Total	1138	1255	1285	1352

ENROLLMENT BY CITIZENSHIP FOR SUMMER



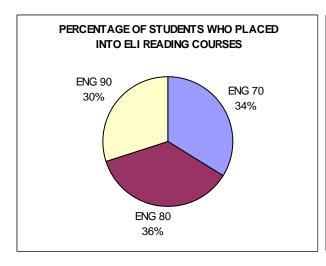
CITIZENSHIP	2002	2003	2004	2005
American Samoa	478	628	615	791
Western Samoan	73	80	85	92
USA	100	132	139	136
Tonga	2	0	3	3
Korea	1	2	1	1
Philipines	4	4	5	8
United Kingdom	0	1	0	0
Canada	0	0	0	0
Tuvalu	1	1	0	0
China	2	1	5	12
New Zealand	2	1	0	2
Germany	0	1	0	0
Argentina	1	0	0	1
Fiji	3	0	0	1
Japan	0	0	0	0
Niue	0	0	0	0
Australia	0	0	0	0
Mexico	0	0	0	0
New Caledonia	1	2	1	1
Sweden	0	0	0	0
Kiribati	0	0	1	2
Saudi Arabia	0	0	0	0
Taiwan	0	0	1	0
Panama	0	0	0	0
France	0	0	0	0
India	0	0	0	0
Puerto Rico	0	0	0	0
Unknown	31	0	1	0
Total	699	853	857	1050

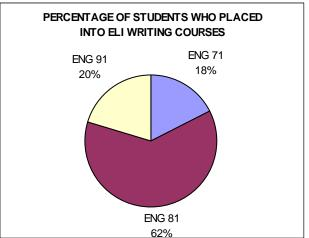
PLACEMENT TEST RESULTS

SPRING 2005 PLACEMENT TEST RESULTS

Out of the 120 students who sat the placement test for Spring Semester 2005, 86% were placed in ELI Reading Courses and 90% were placed in ELI Writing Courses. 14% were placed in ENG 150 and 10% were placed in ENG 151.

ENG 70	35	ENG 71	19
ENG 80	37	ENG 81	67
ENG 90	31	ENG 91	22
ENG 150	16	ENG 151	12

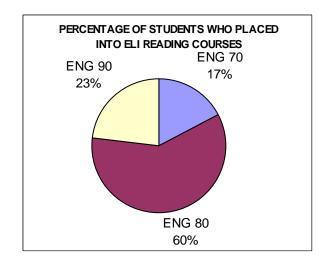


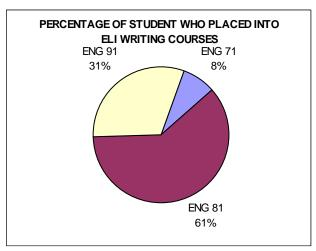


SUMMER 2005 PLACEMENT TEST RESULTS

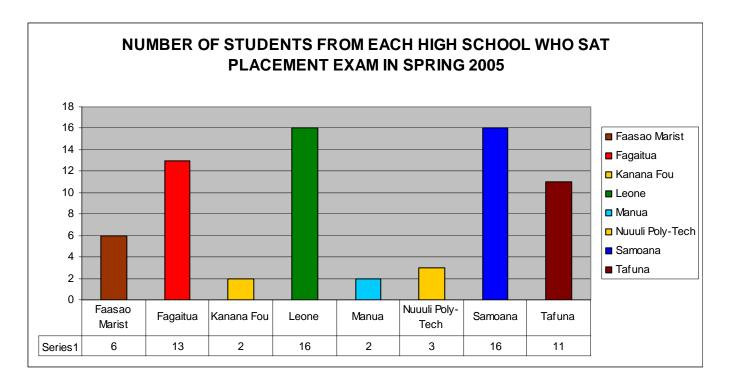
Out of the 308 students who sat the placement test for Summer Semester 2005, 84% were placed in ELI Reading Courses and 87% were placed in ELI Writing Courses. 16% were placed in ENG 150 and 13% were placed in ENG 151.

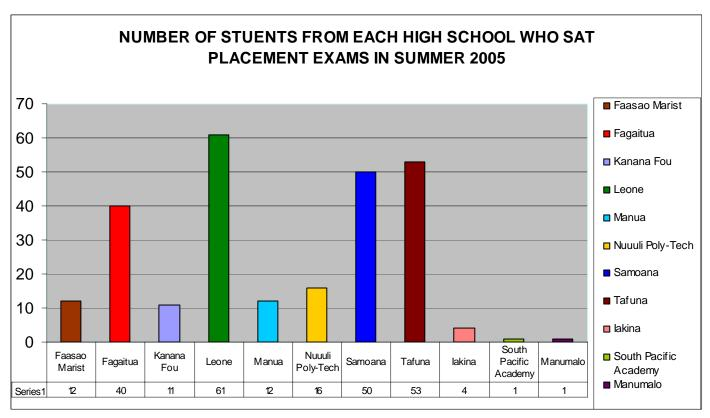
ENG 70	45	ENG 71	22
ENG 80	155	ENG 81	163
ENG 90	60	ENG 91	84
ENG 150	24	ENG 151	19





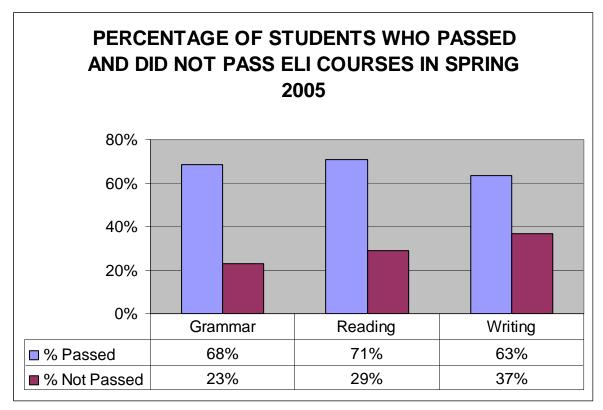
PLACEMENT STATISTICS (HIGH SCHOOLS)

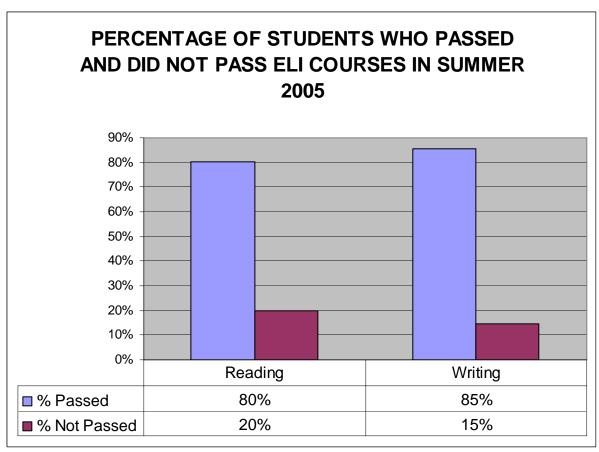




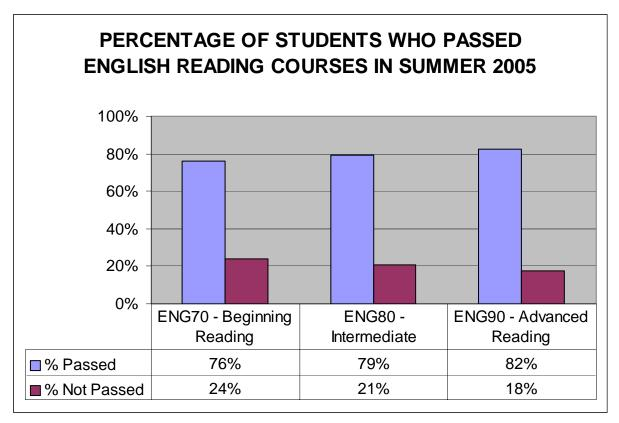
Source: Admissions

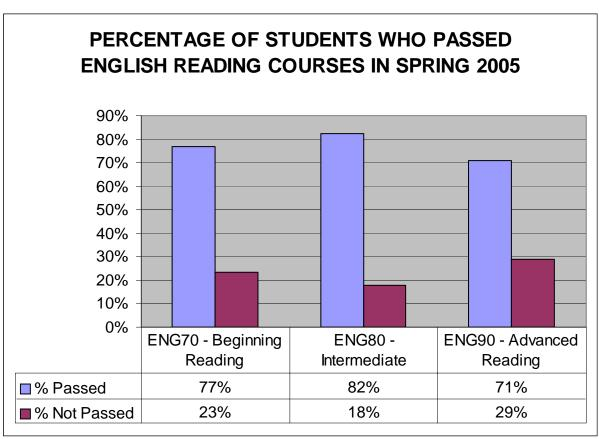
ELI "PASS" OR "NO PASS" STATUS



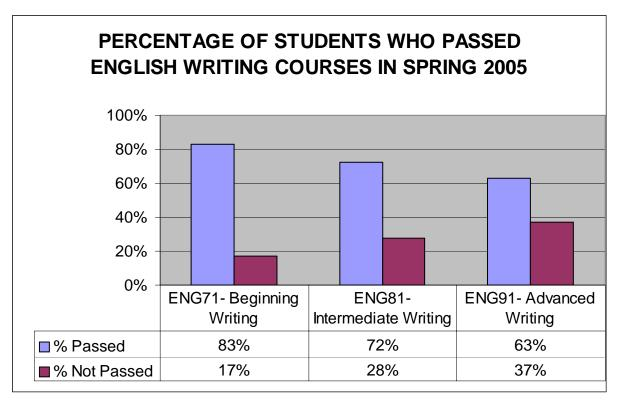


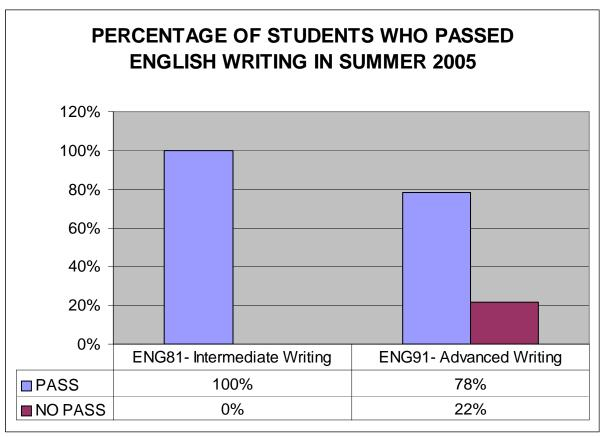
ELI RESULTS FOR READING COURSES





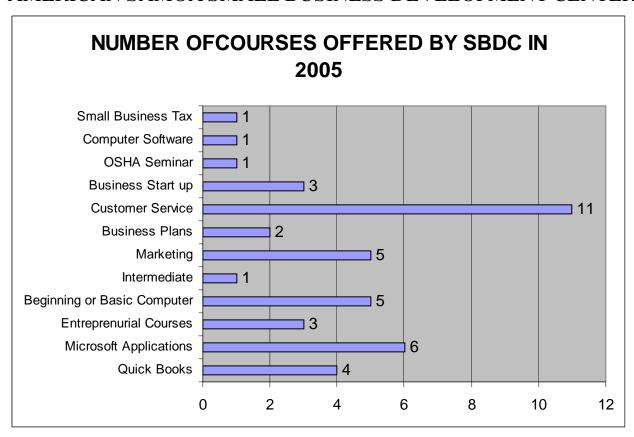
ELI RESULTS FOR WRITING COURSES

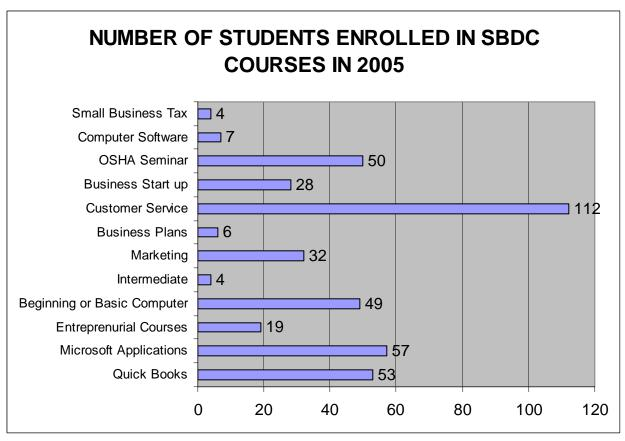




17

AMERICAN SAMOA SMALL BUSINESS DEVELOPMENT CENTER





Source: American Samoa Small Business Development Center

	Course Offered	Enrollment	Female	Male
JanMarch	Entrepreneurship Course	7	5	2
	Business Computer Basic Beginners			
	Course	8	6	2
	Marketing for Small Business	4	1	3
	Business Start-up	9	6	3
	Quick Books Continuation	17	*	*
	Quick Books Continuation	23	*	*
	Computer Microsoft Word	10	6	4
	•			4
	Entrepreneurial Course	7	6	1
	OSHA Seminar	50	*	*
	Totals	135		
April- June	Intermediate Computer Course	4	4	0
April- Julie	Customer Service Course	16	*	*
	Customer Service Course	19	*	*
	Microsoft Office 2000	14	13	1
	Quick Books Continuation	6	*	*
	Debt Collection/ Customer Service	10	*	*
	Customer Service Course	5	*	*
	Computer Software	7	*	*
	Marketing	10	*	*
	Microsoft Advance Excel	3	*	*
	Wildiosoft Advance Excel	79		
July -Sept	Quickbooks pro	7	5	2
	Tongan Community Computer Workshop	14	14	0
	Microsoft Office Basic	9	9	0
	Customer Service Course	13	*	*
	Basic Computer Workshop	7	*	*
	Business Start-up	13	10	3
	Customer Service Course	9	6	3
	Business Plans Workshop	3	3	0
	Customer Service Course	9	6	3
	Business Plan Workshop	3	3	0
	Customer Service Course	9	6	3
	Small Business Tax Workshop	4	3	1
	Marketing Workshop	7	3	4
	Microsoft Basic Computer	4	3	1
	Customer Service Course	7	6	1
	Marketing for Small Business	4	1	3
		122	*	*
Oct-Dec	Customer Service Course	7	*	*
	Customer Service Course	8	*	*
	Entrepreneur	5	*	*
	Marketing Course for Small Business	7	*	*
	Business Start-up	10	*	*
	Basic Computer Workshop	12	9	3
	Basic Computer Workshop	8	5	3
	Basic Computer Workshop Basic Microsoft Computer Course 1	13	*	*
	Dasic Microsoft Computer Course 1	70	*	*

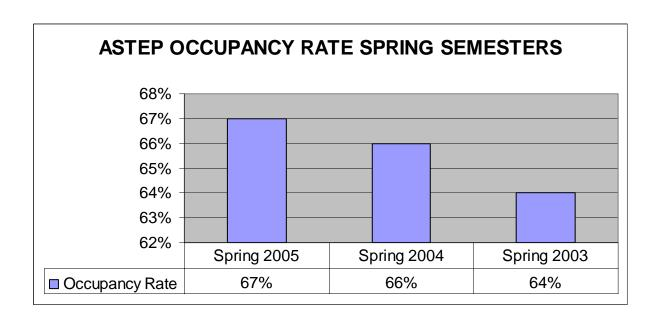
Source: American Samoa Small Business Development Center

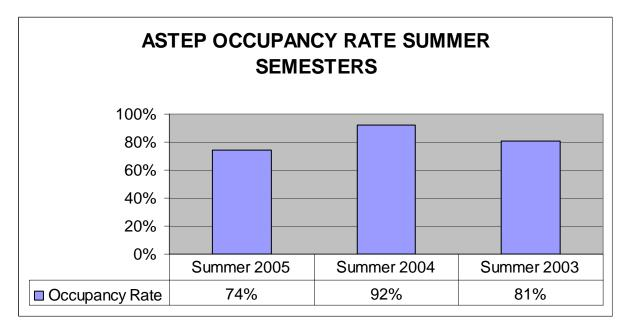
AMERICAN SAMOA TEACHER EDUCATION PROGRAM

COURSES OFFERED

OCCINCES OF LINED			
Sprii	ng 2005	Summer 2005	
REL 150	MUS 150	ENG 80	
SAM 251	SAM 152	ENG 150	
ENG 91	BIO 180	PHSCH 150	
GEO 160	BIO 180L	ART 150	
ENG 251	CHM 150	MAT 90	
ED 240	CHM 150L	HIS 170	
MAT 250	PHY 151		
MAT 150	PHY 151LN		
HSV 140	ANT 150		
ENG 151		•	

Occupancy rate is calculated by the total number of students enrolled in a course divided by the maximum enrollment for that course.





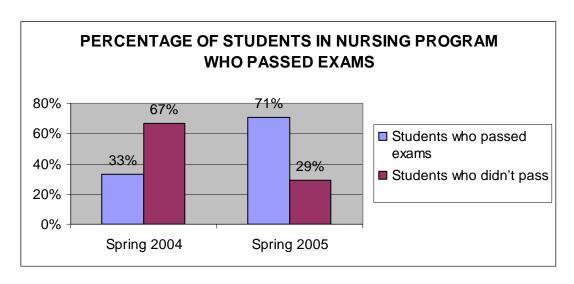
NURSING

As of Spring Graduation 2005:

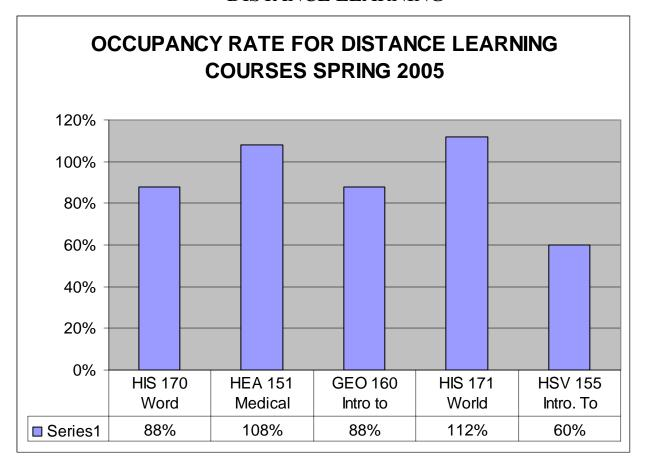
- 7 Nursing students graduated from Nursing Program
- 7 working at the Lyndon B. Johnson Medical Center
- 5 passed the National Council Licensure Exam
- 2 are awaiting to sit the exam and are currently working as Nurse Aides

Compared to previous Graduates of Spring 2004:

- 6 Students originally enrolled in beginning of program.
- 2 Students passed the National Council Licensure Exam in May of 2004.
- 2 are currently working (Same two who passed Exam)
- 2 are waiting for next scheduled exam.
- 1 changed Majors
- 1 taking classes



DISTANCE LEARNING



COURSES OFFERED IN SPRING 2005	ENROLLED	MAXIMUM ENROLLMENT
HIS 170 Word Civilization I	22	25
HEA 151 Medical Terminology	27	25
GEO 160 Intro to Geography	22	25
HIS 171 World Civilization II	28	25
HSV 155 Intro. To Guidance & Counseling	15	25

SUMMER 2005

There were no Distance Learning courses offered for Summer 2005.

STUDENT SERVICES

Counseling and Advising (From January 2005 to June of 2005)

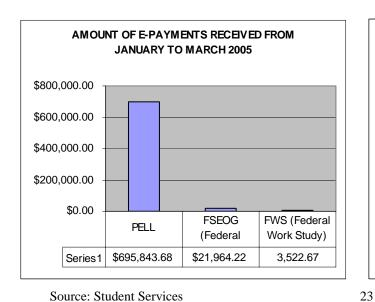
1. Counseling Probationary Students from Fall-2004	177
2. Counseling Low-Grade student Referrals Spring-2005	110
3. Tutorial in Math and English	61
4. Work Study Program	90
5. YANA Drug -Free and Suicide Prevention	All
6. SGA Activities	All
7. Faculty Involvement with student activities	Club Advisors, recruitment, lecture, and film series
8. Student 4-1-1 Newsletter & Suggestion box	All
9. College Life Planning Course	116
6. President Merit Scholarship	1
10. SGA Saili le Atamai Scholarships	

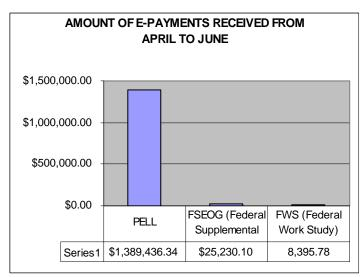
Usage of Student Computer Laboratory

Reason	Jan-Mar 2005	Apr- Jun 2005	Jul-Sept 2005	Totals
E-Mails	2,597	996	2338	5,931
Type/Research	1024	391	663	2078
FAFSA	317	73	861	1251

Financial Aid

Total Number of Students on Financial Aid	932	605
Number of Students Remaining	390	160
Number of Student batched from January to March	542	445
	Jan Mar 2005	Apr. to June 2005





LEARNING RESOURCES

LIBRARY

January to March 2005: April to June 2005 July to Sept 2005

Library Usage	39,327	28,053	25,805
Computer Usage	6,152	4,515	9,575
Books Checked Out	419	135	58

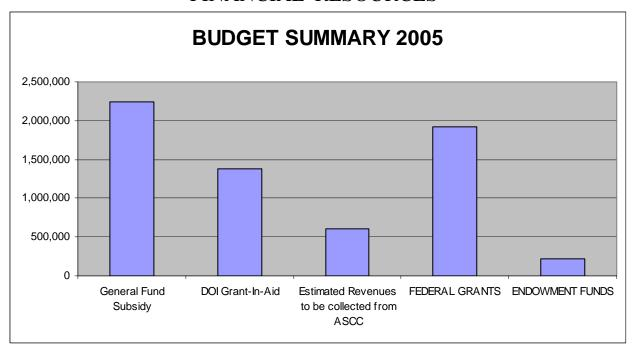
COMPUTER LABS

Computers installed in Spring 2005:

Department	Number of Computers	Number of Laser Printers
Math	1	1
Science	1	
Art	2	
Trades and Technology	2	
Student Services	2	
Social Science	2	1
Language and Literature	2	
Nursing	2	
Library	2	

Lab	Days	Hours	new computers	new printers	Note
Temporary Lab	Mon-Fri	8am-4pm	12	1	Closed 2nd week of May
Renovated Lab	Mon-Fri	8am-4pm	30		Opened 2nd week of May

FINANCIAL RESOURCES

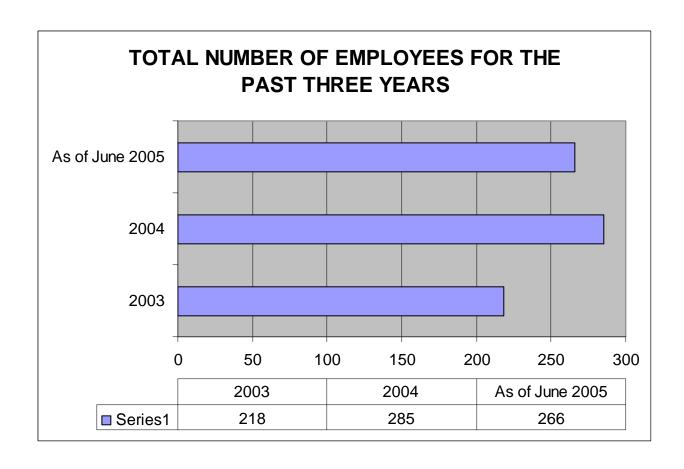


REVENUE SOURCES	
General Fund Subsidy	2,243,000
DOI Grant-In-Aid	1,379,000
Sub-Total	3,622,000
Estimated Revenues to be collected from ASCC	603,000
Total	4,225,000
<u>GRANTS</u>	
FEDERAL GRANTS	1,920,410
ENDOWMENT FUNDS	214,590
(Matching for Grants)	
Total	2,135,000
GRAND TOTAL	6,360,000

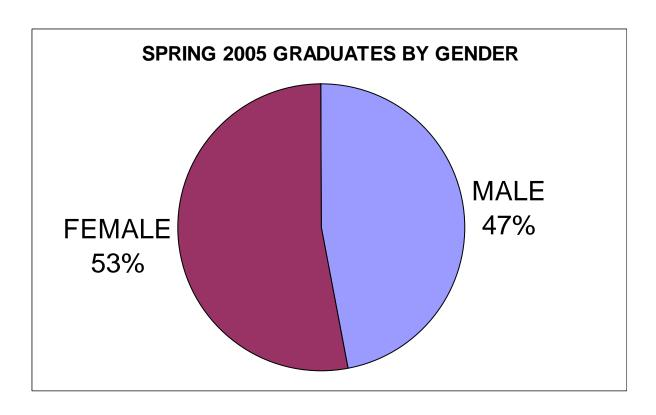
HUMAN RESOURCES

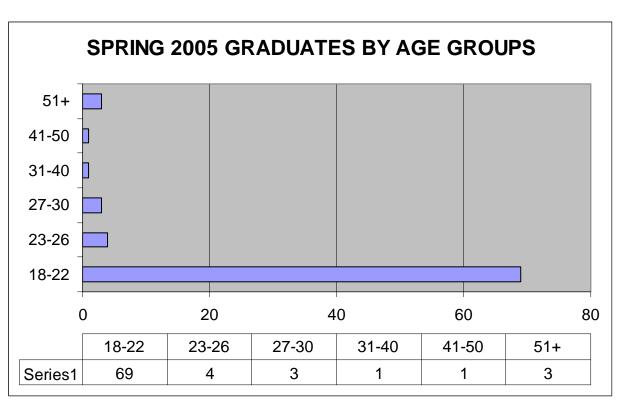
2005

Personnel Action	Jan-March	Apr-Jun	July-Sept	Total
Completion of Contract	6	3		9
Contract Workers converted to Career Service	2		3	3
Renewal of contracts	10	7		17
Yearly Evaluations		15		15
Employees Terminated		1		1
Resignations		2		2
New Hires		22	8	30
Transfer of Employees			1	1
Retired Employees			3	3
Yearly Increments			20	20
No. of Public complaints			2	2

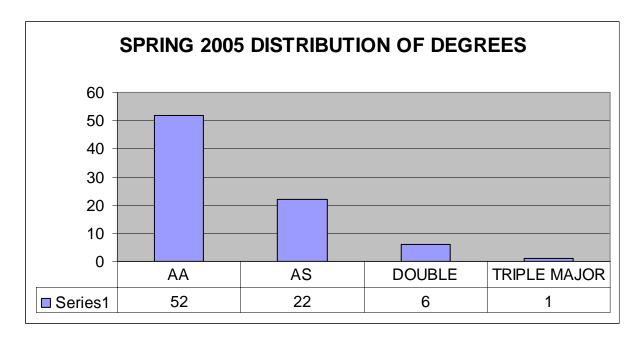


SPRING 2005 GRADUATE PROFILE





SPRING 2005 GRADUATE PROFILE



Spring 2005		
Major	Total	
AA-Art	3	
AA-Education	0	
AA-Human Services	4	
AA-Liberal Arts	37	
AA-Marine Science	1	
AA-Music	0	
AA-Pre Law	4	
AA-Political Science	0	
AA-General Agr./Nat. Resources	3	
Total AA Degreees	52	
AS-Accounting	2	
AS-Architectural Drafting	2	
AS-Automotive Repair	4	
AS-Business Management	7	
AS-Electronics	0	
AS-Civil Engineering Technology	1	
AS-Criminal Justice	2	
AS-Health Science	4	
Total AS Degrees	22	

SPRING 2005 GRADUATE PROFILE

